## What is the Purpose of Archives for Qualitative Sociological Research?: A Brief Introduction to SGU's Archiving Activity to Reinvent Prof. Fuse's Collection

Lecturer at Oita University Human Welfare Research Center Yasunori SAITO

### 1. What is SORD?: Its initial purpose

Social and Opinion Research Database (SORD, also known as Sodo) started in 1990, when Faculty of Social Information was founded in Sapporo Gakuin University. This SORD project, promoted by researchers in sociology and information studies together, aimed to study the management of data and construct the database of social researches. By the end of 2000, SORD accumulated research information including the date of research, the method of sampling and the collection rate of questionnaires as many as 1,000 cases, which was considered to cover 20 to 40% of researches by members of the Japan Sociological Society (JSS). As a result, you can understand the actual situation of researches in the field of sociology, and search the research information on the web (Figure 1.1).

We can provide individual data sets about some of the researches, for example the national research about sex behavior and attitude of the youth, and the regional research about behavior of residents and transmission of information in The Great Hanshin-Awaji Earthquake. We name the database mentioned above Japan Sociological Society Database (JSSDB) (Figure 1.2).

Gradually social science circles in Japan came to take interests in data archives. In 1996, Social Science Japan Data Archive (SSJDA) was founded in the Institute of Social Science at the University of Tokyo (Figure 1.3), and Social Research Database on Questionnaires (SRDQ) in the Graduate School of Human Sciences at Osaka University in 2003 (Figure 1.4). These archives and databases bring a tendency to secondary analysis, especially among graduate students and young

OCT A MARKET			EN #	6.000
0.0 4100		R	8-0 8-0-0	
	S. O. A. O. International Control Control Control Control Control Control Control Control Control Control Control Control Control Control Control Control Control Control Control Control Control Control Control Control Control Control Control Control Control Control Control Control Control Control Control Control Control Control Control Control Control Control Control Control Control Control Control Control Control Control Control Control Control Control Control Control Control Control Control Control Control Control Control Control Control Control Control Control Control Control Control Control Control Control Control Control Control Control Control Control Control Control Control Control Control Control Control Control Control Control Control Control Control Control Control Control Control Control Control Control Control Control Control Control Control Control Control Control Control Control Control Control Control Control Control Control Control Control Control Control Control Control Control Control Control Control Control Control Control Control Control Control Control Control Control Control Control Control Control Control Control Control Control Control Control Control Control Control Control Control Control Control Control Control Control Control Control Control Control Control Control Control Control Control Control Control Control Control Control Control Control Control Control Control Control Control Control Control Control Control Control Control Control Control Control Control Control Control Control Control Control Control Control Control Control Control Control Control Control Control Control Control Control Control Control Control Control Control Control Control Control Control Control Control Control Control Control Control Control Control Control Control Control Control Control Control Control Control Control Control Control Control Control Control Control Control Control Control Control Control Control Control Control Control Control Control Control Control Control Control Control Control Con		100	
		1.00-00-000	a tantine tant	

Figure 1.1 SORD's portal (http://www.sgu.ac.jp/soc/sordhp/)



Figure 1.2 eport about Japan Sociological Society Database



Figure 1.3 SSJDA's portal (http://ssjda.iss.u-tokyo.ac.jp/)



Figure 1.4 SRDQ's portal (http://srdq.hus.osaka-u.ac.jp/)

researchers. Because of utility of raw data, we can analyze them from various points of view, such as time series comparison, and international comparison. In the meantime, SORD changed its archival policy; for the Japan Sociological Society (the special committee on the qualifications for social researchers) offered us that they're ready to make the database of social researches by JSS members in 2002. Then we decided to become the regional data archives of Hokkaido.

# 2. Towards regional archives rooted in Hokkaido

Hokkaido has been the object of social researches, because it was the domestic colony before the war, and the food base, the geopolitical base and the model of large-scale development after the war. In other words, Hokkaido has the historical importance as the pilot plant of national policies, and a lot of valuable researches have been done especially in rural sociology and industrial sociology. In this way, Hokkaido Sociological Association (HSA) has the tradition of regional researches, so SORD is now making Hokkaido Sociological Association Database (HSADB) towards the model of decentralized data archives (Figure 2.1). Our subject is the sociology of knowledge about social



Figure 2.1 Hokkaido Sociological Association Database

researches in Hokkaido; we want to point out theoretical and practical problems of empirical researches about Hokkaido, and then make a picture of Japanese society by way of Hokkaido society.

At the same time, we are engaged in re-arrangement and re-interpretation of individual data sets. Different from SSJDA and SRDQ specialized in quantitative data, SORD tries to manage various qualitative data, taking account of data management and archivist cultivation. As I mention later concretely, our present task is to arrange questionnaires, coding sheets, notes and drafts in order to interpret the épistémè (structured framework of recognition) between sociologists and objectified societies. Now we take up the data of social research about the coalmine city Yubari, which was done by the late professor Mr. Tetsuji Fuse and 'studying group of life-course sociology' in the Graduate School of Education at Hokkaido University.

# 3. The Yubari research by Fuse group

Yubari is located in the center of Hokkaido, and it prospered as a city of coalmine from the early years of Meiji. As one of the most successful coalfields in Japan, a lot of coals were produced in Yubari. In the 1960s, Yubari Colliery and Heiwa Colliery of Hokkaido Colliery and Steamship Corporation (*Hokkaido Tanko Kisen Kabushikigaisha*, also known as *Hokutan*), and Oyubari Colliery of Mitsubishi Mining Company (*Mitsubishi Kogyo Kabushikigaisha*) were at the height, and the number of population amounted to 110,000. However, because of the energy revolution (from coal to oil), the change of national policy about coal production and several serious accidents in collieries, coalmines in Yubari closed one after another since 1973, which brought about the depopulation of the young and the drastic aging (as you know, Yubari is now in the face of local fiscal crisis). In such a situation, Fuse group had researched in Yubari since 1973 until 1983.

Their subject was to show what were the influence of the change in national energy policy and the process of the rationalization in coal production upon the workand-life process of people in Yubari. They researched not only the work-and-life process of coalminers, but also that of local officers, the self-employed, the unemployed, households on welfare and students and their parents in primary schools, junior high schools and high schools. The total number of informants amounted to 653 (by interview) and 1,249(by questionnaire). Their results were made up into Change of Regional Industry and Class: Life History of Workers in Coalmine City Yubari (1982) (Figure 3.1 and Table 3.1).

### 4. How to archive resources/ data of the Yubari research?

Grounded on the Yubari research by Fuse group, SORD is now making the database of academic resources they referred to and digitizing the research data they made. We aim to find out a method of archiving and a direction of secondary analysis based on the peculiarity of qualitative data, and establish 'the museum of histories of social researches' (Table 4.1).



Change of Regional Industry Figure 3.1 and Class

Our plan 'the museum of histories of social researches' has two functions. One is the function as a reference room, which means sorting and listing resources the group collected and referred to (Figure 4.1); including not only books, magazines, papers, newspaper articles and official/corporate documents but also primary sources such as operation diaries, wage scales and household account books. The other is as an archive, which means arranging and storing data they made in research; including questionnaires, coding sheets, field notes and presentations in academic circles. In addition, this function consists of archiving of questionnaires and digitizing of research data. The former means filing questionnaires (Figure 4.2), and the latter scanning them (into TIFF image format) and inputting data (by File Maker Pro / Microsoft Word) (Figure 4.3, 4.4 and 4.5). This is the ongoing process for 'the museum of histories of social researches', based on the Yubari research.

What kind of secondary analysis can we do? Here I want to make a memorandum of two possibilities. The first is the pluralization and fertilization of the description of Fuse group by decoding questionnaires and research data. A critical conversation between renewed data and their original reports will make clear the objectified societies different from those of Change of Regional Industry and Class. Thinking this to be the secondary analysis rooted in 'the space of questionnaires', the

Preface	Subject and Method
1.	Development of Capitalism in Japan and Change of Coal Industry
2.	Basic Structure of Regional Community and Aspect of its Change

Table 3.1 Contents of Change of Regional Industry and Class

2.	Basic	Structure of	Regional	Community	and A	Aspect	of its	s Char
----	-------	--------------	----------	-----------	-------	--------	--------	--------

- 3. Life Histories of Miners in Hokutan H-Collierv
- Life Histories of Miners in Mitsubishi M-Colliery 4.
- 5. Life Histories of the Self-Employed

- 6. Life Histories of Workers in Invited Factories
- Life Histories of Workers in Relief Works 7.

8. Life Histories of Families under Livelihood Protection

- Life Histories of Official Workers 9.
- 10. Problems of Workers' Family Lives
- 11. Educational Expectation for Children and Life Histories of High School Students
- 12. Structure of Regional Community and Seeking of its Development
- Appendix Life Histories of Workers Leaving Colliery

#### Table 4.1 Framework of 'the Museum of Histories of Social Researches'

- 1. function as a reference room;
  - sorting and listing resources the group collected and referred to
  - 2. function as an archive; arranging and storing data they made in research
    - 2-1. archiving of questionnaires; filing questionnaires
    - 2-2. digitizing of research data; scanning questionnaires and inputting data

238							
	A 100 A 11	BRAIL 2	DOMESTIC: THE CONCEPT				
		1					
		10000	APR CONTENT	-			
		10	are standard				
		-	and standards	-			
		-	NON TORNALD	-			
		-	APR TOUTAGE	-			
<b>-</b>							
-		-	and standard				
		10	MAR X18/200				
		0.0	DIMAN TRADUCT	-			
		-	NUMBER OF STREET	-		-	
	-	-	COMPANY NO. 10	-	_		
	an tang	-	HARDING .	-	_		
		-	NOT THE OWNER	-			
		-	ALCONO.	-			
		100	THE REPORT OF ADDRESS OF ADDRESS OF	-			
	-	-		-			
-		-	to be part to the baller				
<u> </u>		-	the set ofter come in section -		_		-
- ·							
Time	In Property Property	lers	IN MERSON LEADER DOWN	1000			

Figure 4.1 Database of Resources Prof. Fuse Collected and Referred to



Figure 4.2 Filed Questionnaires

second is the problem of 'the space of research' itself. If we inspect not only questionnaires and research data but also academic resources, field notes, presentations and drafts, we can describe histories of sociology not as the theoretical one but as histories of social researches and practices.




Figure 4.3 Scanned Questionnaires

					夕張	有用:	生活的	18	日安 -	AЩ.	フォー
A-81			_		-	_					
	-					-					
	-										
400.0	-										
141442											
A-11 (PB)	100.00										
-	Distance of the	1.4.0	-		1000						
-											
	press.				-						
	-										
	-				_						
A-11 (88)		•									
		- 8	10.00	- ALC -		****		10.0	§ 188.08	100.00	() min ()
		••	_ *** *** [			(****)				100.000	
-		-	100.00		0.000	ABT-		8.05.0	E	10.00	() and
			19449-0401			10.000	_	-		108-10	-
	10 C	-	100.00	1000	N Inter	199	-	_		_	1000
		-	10000000	and a		14.88		-	-	100.00	-
	-		144-12	100.000				-		_	1444
-		-	TRACK BRACK			14-88-2		-		ARE DO	-
		-	1481	189-1	-						1444
			(autom)			-		-		-	
						-					
-			7+# (	_ Per	- 100					Concerne of	
				-	•	) <b>***</b> (				*****	
-		tile .	748	100	-		144-881	-			1444

Figure 4.4 Research Data on File Maker Pro

#### 5. Provisional Conclusion

What is the contribution, if any, of these re-interpretations to the re-generation of Yubari? As an elementary step, we can relate research data to local historical materials such as photos and video, by which we can edit changing times of Yubari. But exhaustive content analysis may be difficult. With regard to the Yubari research by Fuse group, I'm afraid that



Figure 4.5 Research Data on Microsoft Word

their rigid sociological perspective which consists of both Orthodox Marxism and small group studies is so strong that we cannot fully re-interpret their research data from quite another standpoint. However, many memorandums were left in shorthand in margins of questionnaires by researchers, for example plans of the coal mine house, pay rolls and career histories of miners (Figure 5.1, 5.2 and 5.3). If we read them closely, we can think about the past of Yubari from the viewpoint of the present and the future, and vice versa.

Moreover, though it must be careful to relate research with practice, we can refer to the experience of 'Community Access to Archives (CAAP)' in UK, which aims not only to collect resources, but also to include socially excluded minorities. That is, 'Community Archives' are involved in the empowerment of ethnic minorities, transforming them into users of archives, then into formers of archives. Regional sociology does not have so much technical know-how, but through the reinterpretation of past research data, we may at least tell what kind of associations act subjectively for citizens' lives in this fiscal crisis. This aspect is the practical

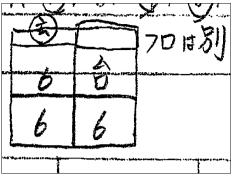


Figure 5.1 Plan of Coal Mine House




Figure 5.2 Miner's Pay Roll

goal of 'the museum of histories of social researches' rooted in a community.

#### ACKNOWLEDGEMENT

This SORD's project 'The construction of region-based data archives as the museum of histories of social researches' is supported by KAKENHI (Grant-in-Aid for Scientific Research (B)). I was SORD research assistant since 2006 until 2008, and the original paper was reported at SORD

大班第多上班も - 雪古いか、電力なものではまい (lethorn) (Ha) 5 4N 0 45 -tr<7.14 th/a 10 7/ . vł 13/ 1403 (西北公) 法急 めもりではない -1/えょ 1039ますっちい PASHEAZ A. 86-3 职奉 (\$7) もろっときも夫 2/2 = 10 10 172 50 - 1000 文唐革あるろん 和就南外 \$ 13.9 ٩ W 9 502 申事明んいっつれ (Shirthmat 8 十荒人人 CAS 166+五 < the ンオ もとっかい しまでの 3 Ju a late 225 ()頃で) 213-201 172代3 あねらける わいたした 朝露入勝(P集)(收) 24.532 していをもあ いってまいのでいれち い) 王 朝朝14297-600 = \$ Apr>oh 97-夏娘っいた ~ (事いらみ) 旅の医機いか 抗日湖 温小3 (年和) 会社の男: 三部向和東(1955年)-お下げわれら 夜水のものいかい 8% 石脂) 辌 動揺の務長も(なら 避 5頭(1757月/頭) 5th TAKE 7Co2rta. あるらかえ 8万円9運取及45-5人(日分) ALMOT 我外演報るいは車は-ダはとしとり まんいやるりうと 210 38 \$7.1.40 Ful 四人之使 )争 院局的没人了 鵸(もりと 10 1× 556

Figure 5.3 Miner's Career History

Data Archive 21<sup>st</sup> Annual Workshop on March 6, 2008. I am very grateful to Faculty of Social Information of Sapporo Gakuin University for publishing this revised paper.